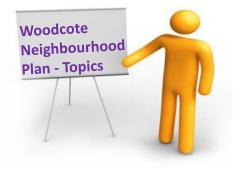
WOODCOTE



- I. Who are we?
- II. What have we done?
- III. Why?
- IV. How?
- V. What helped?

WOODCOTE

Compact village of 1000 houses

- Chilterns AONB in South Oxfordshire
- Midway between Wallingford and Reading
- Surrounded by beech woods and farmland
- 5-600 feet above sea level

Expansion in the 60's and 70's

- **500% since 1951**
- 250% since 1961

Active community

- 3 Village Appraisals (1984, 1991, 200)
- 2008 Parish Plan



www.woodcotendp.org.uk

NEIGHBOURHOOD PLAN

Headlines



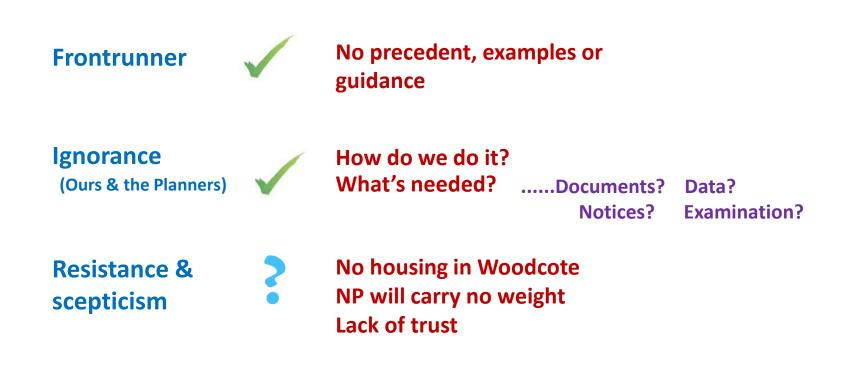
- Started in September 2011 4th Wave Frontrunner
 April 2013 Pre-sub consultation start
 September 2013 submit to independent examiner
 3 documents totalling over 200 pages
 Supported by many other documents
 Sook 15 people 5 man years to produce
 Cost approx. 10k
 Examiner reported in December 2013
 April 3rd Referendum
 - Final cost approx. 13k

WHY BOTHER?





HOW?



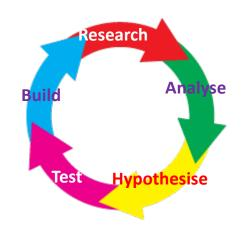
HOW

Approach

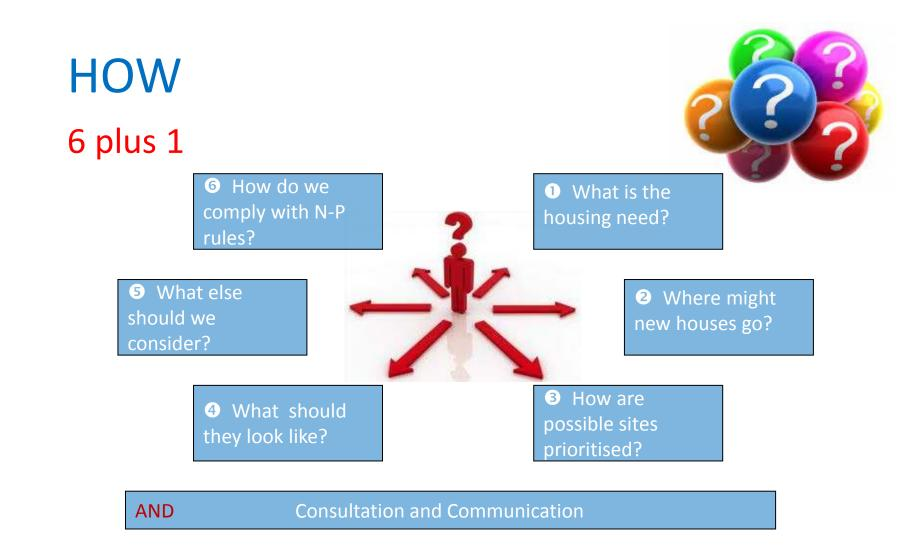


- Set up advisory group
- Identify 6 + 1 key strands of work
- Establish a project plan and budget
 - Target date
 - Task groups
 - **Remember:**
 - Examination; and
 - Referendum

- Defensible: solid data, compliant process
- Community approval



www.woodcotendp.org.uk



www.woodcotendp.org.uk

HOW

Consultation & Communication **The Community must:**



Woodcote NP Public Meeting

Feel positive about the Plan	Why it's needed What it provides	Open exhibitions Meetings with village groups Meetings with village 'service suppliers'	
Feel ownership of the Plan	Listen, contribute, guide	Open workshops Surveys	
Feel informed at all times	Stay involved/ positive	Website E-mail Village magazine Local press Library 'surgeries'	
Frust the process & the Plan builders	Involve Be open, Be accessible		

HOW

On-going Challenges

- Getting village constructive
- Keeping the village engaged

Rumour, misunderstanding. Attacks by developers & landowners

Long process

- **Examination documents and requirement**
- Sustainability Appraisal
- 'Scope creep and 'hijackers'

Objectivity

It's a community plan – not yours!

www.woodcotendp.org.uk



WHAT HELPED?



Ē

Having a Programme Plan

- Defined Objectives/Outcomes
- Road Map & Budget
- Bootstrap Approach
- 6 Key Questions



2	Forming an Advisory O	Group

- Spread the load
- Parallel working
- **3** Good early community data
 - Desk Research
 - Village Appraisals & Parish Plan
 - > ONS, OCC, SODC, ORCC

www.woodcotendp.org.uk

WHAT HELPED ?

- 4 Early community engagement
 - Learning from/Working with others
 - > ORCC

5

Ē

- Thame
- Locality
- > SODC
- 6 Studying the Core Strategy
- **7** Studying early Examiner's reports



www.woodcotendp.org.uk

WHAT HELPED ?



Ē

Getting Stuck In !



www.woodcotendp.org.uk

OUTLINE PROCESS



Step	Outline	Woodcote Timing
1	Designate Neighbourhood Area	Apr-12
2	Prepare draft NP (18 months)	Sep-12 to Apr-13
3	Pre-submission consultation (6 weeks)	Apr-13 to Jun-14
4	Produce Examination NP, Consultation and Basic Conditions Statements .Submit Plan to SODC (10 weeks)	Jun-14 to Sep-14
5	'Examination' consultation (6 weeks)	Sep-14 to Oct-14
6	Independent Examination (5 weeks)	Nov-14 to Dec 14
7	Final agreement with SODC (5 weeks)	Jan-14 to Feb-14
8	Referendum and Making of the NP (10 weeks)	3-Apr-14

www.woodcotendp.org.uk

Road Map - Updated on 10th October 2012

Woodcote Neighbourhood Plan

